

### Important information

This presentation and its appendices (together the "Presentation") have been prepared and delivered by North Energy ASA ("North Energy" or the "Company"). The Presentation is prepared for information purposes only, and is not to be used for any other purpose. The Presentation does not constitute and does and will not form part of, and should not be construed as, any offer or invitation or recommendation to buy or sell any security, commodity or instrument or related derivative.

The Presentation contains information sourced from third parties believed to be reliable, but without independent verification. The Presentation contains certain forward-looking statements relating to the business, financial performance and results of the relevant issuers and/or industries and markets. Any forward-looking statements and other information and assumptions included in this Presentation are solely opinions and forecasts which are subject to risks, uncertainties and other factors that may cause actual events to differ materially from any anticipated development. Any investment involves risks, and several factors could cause actual results, performance or achievements to be materially different from any future results, performance or achievements that may be expressed or implied by information in this Presentation. Past performance of a company or financial instrument is not necessarily a guide to future performance.

This Presentation has not been reviewed or registered with any public authority or other regulator. The distribution of this Presentation and the offering, subscription, purchase or sale of securities issued by the Company is in certain jurisdictions restricted by law. Persons into whose possession this Presentation may come are required to inform themselves about and to comply with all applicable laws and regulations in force in any jurisdiction in or from which it invests or receives or possesses this Presentation and must obtain any consent, approval or permission required under the laws and regulations in force in such jurisdiction. The shares of the Company have not and will not be registered under the U.S. Securities Act or any state securities laws, and may not be offered or sold within the United States, or to the account or benefit of U.S. Persons, unless pursuant to a relevant and available exemption.

By attending or receiving this Presentation you acknowledge that you will be solely responsible for your own assessment of the market and our market position and that you will conduct your own analysis and be solely responsible for forming your own view of the potential future performance of any relevant investments. Neither the Company nor its advisors makes any undertaking, representation or warranty (express or implied) as to the accuracy or completeness of the information herein, and can accept no liability whatsoever as to any errors, omissions or misstatements contained herein or otherwise from the use of this Presentation.

The Presentation speaks and reflects prevailing conditions and views as of the date hereof. It may be subject to corrections and change at any time without notice. The Company does not intend to update or correct the information herein and the delivery of this Presentation shall not create any implication that any such obligation is assumed. The Presentation may not be reproduced or redistributed, in whole or in part, without the prior approval of the Company.



- Q1 highlights
- Main events after Q1
- Next wells
- Financials
- Outlook



# Q1 highlights

#### Three new licenses in APA 2009

- 30% interest in PL 518B in the Barents Sea
- 20% interest in PL 564 in the Barents sea
- 10% interest in PL 562 in the Norwegian Sea

#### **IPO and listing on Oslo Axess**

- Equity strengthened by NOK 400 million
- Exploration program of eight wells fully funded
- Listed on Oslo Axess 5 February 2010

#### Acquisition of 4sea energy completed

#### **Discovery in first well**

Gas/condensate discovery in the Fogelberg well





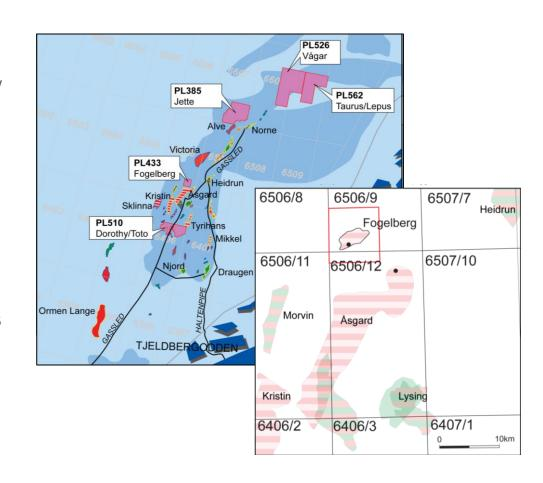
- Q1 highlights
- Main events after Q1
  - The Fogelberg discovery
  - NPD report on Lofoten and Vesterålen
  - Barents Sea agreement
- Licenses to be drilled
- Financials
- Outlook



# Fogelberg – Discovery in first well

#### The Fogelberg discovery

- In March, North Energy struck gas/ condensate in PL 433 (12%) in the Norwegian Sea
- Preliminary resource estimate is between 19 and 94 million boe, according to the NPD
- The discovery is within tie-back distance to the Åsgard installations
- Further analysis is required before making a decision on appraisal or development

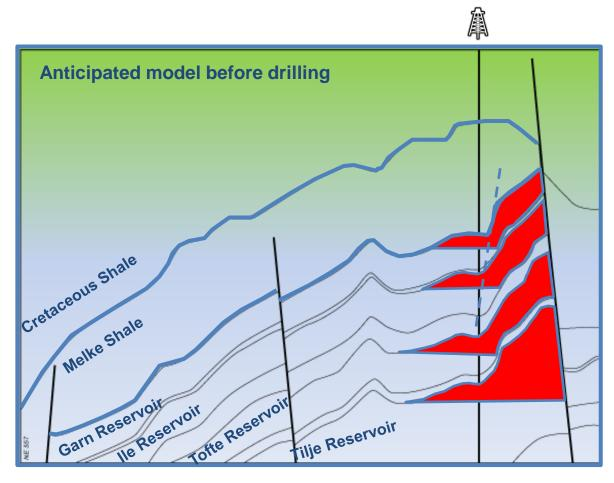




### Fogelberg – Pre-drill resource estimate

#### Stacked reservoir model

- Stacked reservoirs are common in the area;
  - Morvin
  - Kristin
  - Smørbukk
  - Smørbukk satellites
- Fogelberg was seen as a justified case for stacked reservoirs
- Based on the upside in a stacked reservoir our most likely estimate was 196 million boe







# Fogelberg – Post-drill resource estimate

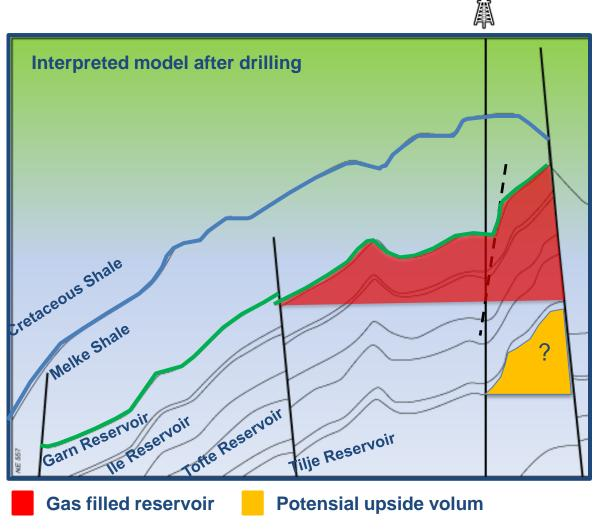
#### Tank reservoir model

- Based on well data, the discovery is interpreted to be a tank reservoir
- North Energy's own analysis based on Fogelberg being a tank reservoir supports the NPD estimate:

P90: 19 mmboe

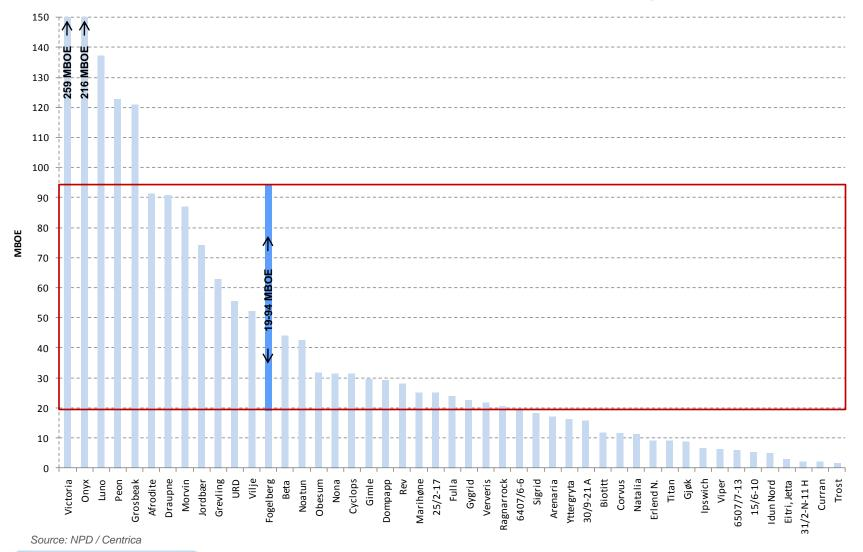
P10: 94 mmboe

 Additional upside in deeper reservoirs





# Discoveries in mature areas last 10 years





# Fogelberg – key findings and next steps

#### **Preliminary conclusions**

- Discovery of hydrocarbons, most probably gas and condensate
- Location and size point to a potential commercial discovery

#### Key uncertainties and next steps

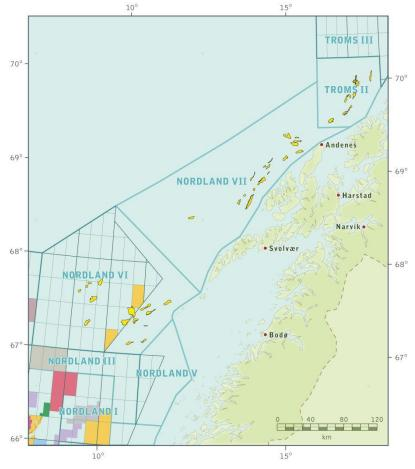
- Uncertainties expected to be clarified in ongoing lab analysis:
  - Gas/liquids (condensate) ratio
  - Production capabilities (permeability)
  - CO<sub>2</sub>-content
- Uncertainties requiring further work/ appraisal well:
  - HWC identified? Could be deeper
  - Reservoir quality and volume not fully proven by well
- Following final results from the lab, the Fogelberg partnership will decide on next steps



# Lofoten – Study confirming upside

#### **NPD** resource estimate

- Based on seismic acquired outside Lofoten and Vesterålen, the NPD has made a resource estimate for the area:
  - 1,3 billion boe with an uncertainty span from 0,5 to 2.4 billion boe
  - 64% oil and 36%
  - 50 prospects identified
- Nordland VI is the most promising area with 43% of total estimated resources
- The study confirms North Energy's view on Nordland VI



Source: NPD



# Barents Sea – Boundary agreement with Russia

- In April this year, Norway and Russia agreed on the boundary line in the Barents Sea
- The disputed zone is split in two approximately equally large parts
  - Norway's original claim was based on the midline principle, whereas
    Russia made its claim based on the sector line principle
- The agreement paves the way for E&P activities in this large and promising part of the Barents Sea
  - The combined area (in Russia and Norway) covers some 175,000 km<sup>2</sup>



### **Barents Sea – Implications for North Energy**

- The industry believes that the area hides vast volumes of hydrocarbons – most likely gas
  - Huge structures have been identified
  - However, significant geological risk
- North Energy is an arctic player positioned to participate in this area once opened by the authorities
  - Head office in Alta
  - Geoscientists with experience from the Russian side



# Barents Sea – The formerly disputed area is part of our long term strategy

#### Phase 1

- Acreage positions in known play models close to infrastructure in the Norwegian Sea and the Barents Sea
  - High rate of discovery
  - Short lead time to production
  - Low financial exposure

#### Phase 2

 Secure acreage in first round in Lofoten and Vesterålen through preferred partner alliance

#### Phase 3

 Build on in-house expertise on the border zone with Russia to secure attractive positions





Shtockman

- Q1 highlights
- Main events after Q1
- Licenses to be drilled
- Financials
- Outlook

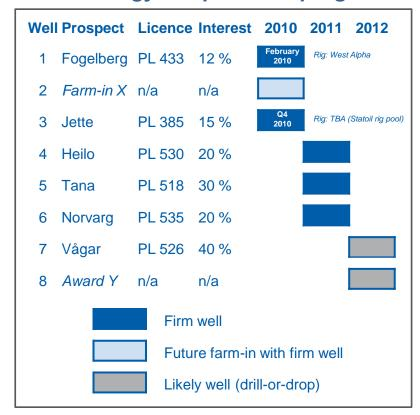


### **Exploration program**

#### **Operational targets**

- North Energy is fully funded to drill an eight well exploration program in the period 2010-2012
- As of today one well has been drilled with another four firm wells lined up this year and next year
- Currently, North Energy is working to secure a third well in 2010
- In its current portfolio of 13 licenses, North Energy has an estimated total net risked mean resource base of 201 mmboe

#### North Energy's exploration program

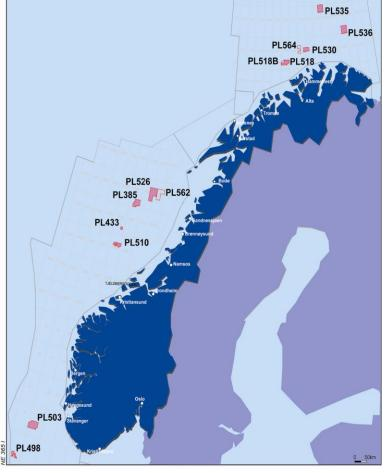




# Trap models in the North Energy license portfolio

License	Equity	Prospect/lead	Trap model	Reservoirs
PL 385	15 %	Jette	Stacked	4
PL 498	25 %	Skagen	Tank	1
PL 503	25 %	Valberget	Tank	1
PL 510	20 %	Toto/Dorothy	Stacked	4
PL 518	30 %	Tana	Tank	1
PL 518B	30 %	Omega W	Lead	1
PL 526	40 %	Vågar	Tank	1
PL 530	20 %	Heilo	Tank	2
PL 535	20 %	Norvarg	Tank	1
PL 536	20 %	Elbrus	Tank	2
PL 562	10 %	Lepus	Tank	1
PL 564	20 %	Kvitungen	Tank	2

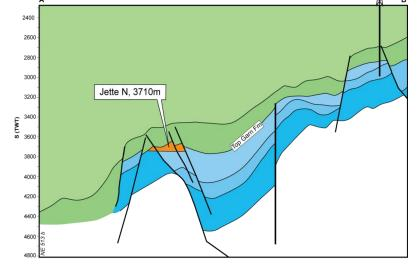
Prospects with firm wells



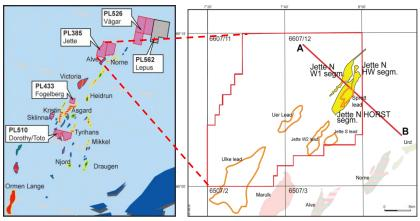


### Jette – second firm well in 2010

PL 385 in the Norwegian Sea					
Acquired	2009	Main prospect	Jette		
Operator	Statoil (45%)	Hydrocarbons	Gas Cond.		
Partners	North Energy (15%)	Expected drilling	Q4 2010		
	Wintershall (20%)	Prob. of success	37%		
	Noreco (20%)	Gross mean unrisked	95 mmboe		
		Net mean unrisked	14 mmboe		
Work program	Drill one firm well				



- PL 385 is located on the Halten Terrace within 20 km of the Norne FPSO
- In addition to the Jette prospect with its multiple targets, the license also contains a series of leads
- According to Statoil, the operator of both Norne and PL 385, spare capacity will be available in 2014 for tie-ins to Norne; high liquid (gas/condensate) discoveries given priority





6608/10-1

- Q1 highlights
- Main events after Q1
- Licenses to be drilled
- Financials
- Outlook



### **Profit & loss**

	1Q	4Q	1Q	Year	
MNOK	2010	2009	2009	2009	
Payroll	17,4	17,7	11,5	62,4	No increase in manyears vs 4Q/2009
Depreciation	0,9	1,9	0,5	3,4	
Exploration expenses	13,5	24,1	11,4	113,1	Drilling costs PL433 capitalised
Other operating expenses	12,1	7,9	8,5	28,8	Increase due to listing process
Operating loss	43,9	51,5	32,0	207,6	
Finance income	1,1	3,3	0,3	-4,3	
Finance costs	-0,7	-1,1	-1,8	5,1	
Net financial items	0,4	2,1	-1,5	0,8	
Loss before tax	43,5	49,4	33,5	208,4	
Income tax	47,9	41,1	21,7	-144,0	Reflects increased expl activities
Profit for the period	4,3	-8,3	-11,8	64,4	

Not audited



### **Balance sheet**

	31.mar	31.mar	31.des	
MNOK	2010	2009	2009	
Assets				
Fixed Assets	161,3	43,0	32,6	Capitalised drilling PL433 of 52 MNOK
Receivables	182,3	79,2	164,0	Acc tax receivables of 233 MNOK
Cash and cash equivalents	289,1	63,1	45,7	
<b>Total Assets</b>	632,7	185,3	242,3	
<b>Equity and liabilities</b>				
Total equity	545,8	131,1	152,9	Capital increase in Q1/2010
Total long-term liabilities	23,1	1,8	6,1	
Total current liabilities	63,8	52,4	83,3	No interest bearing debt
Total equity and liabilities	632,7	185,3	242,3	

Not audited



### Solid financial situation

- Cash balance of NOK 289 million
- Expected tax reimbursement of NOK 233 million
- No interest bearing debt
  - NOK 300 million exploration loan facility with SEB available
- Net cash position of NOK 522 million



- Q1 highlights
- Main events after Q1
- Licenses to be drilled
- Financials
- Outlook



### **Outlook**

- Near term
  - Preparing license applications for the 21<sup>st</sup> round and APA 2009
  - Pursuing farm-in opportunities to secure third well in 2010
  - Evaluating results from the Fogelberg discovery to determine next steps
  - Preparing for the Statoil operated Jette well to be drilled in Q4 2010
    - 14 million boe net unrisked mean
- Longer term
  - Positioning for the opening of Lofoten and Vesterålen
  - Positioning for the opening of new acreage in the Barents Sea

